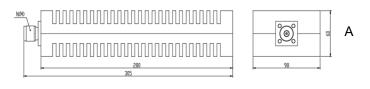




Coaxial fixed terminations absorb RF& microwave energy and are commonly used as dummy loads of antenna and transmitter. They are also used as match ports in many multiport microwave device such as circulator and directional coupler to make these ports which are not involved in the measurement be terminated in their characteristic impedance in order to ensure an accurate measurement.

N serial coaxial fixed termination's average power 2W-10KW, frequency range DC-18GHz and feature wide frequency band, low VSWR, excellent capacity in anti-pulse and anti-burnout.







MECHANICAL SPECIFICATIONS		
Connectors	Brass Nickel Plated	
Male Pin	Brass Gold Plated	
Housing	Aluminum,Black Anodize	
Temp Range	-55° C ~ +125° C	
Dimensions	A:305×98×60mm;	
	B:330×140×130mm	
Weight	A:3.5Kg; B:7.2Kg	

RoHS Complient: Yes

ELECTRICAL SPECIFICATIONS

Model Number	Frequency Range (GHz)	Max VSWR
ST271B-50-400W-01	DC-1	1.15
ST271B-50-400W-02	DC-2	1.25
ST271B-50-400W-03	DC-3	1.35
ST271B-50-400W-04	DC-4	1.45

NOMINAL IMPEDANCE: 50Ω

 $\textbf{AVERAGE POWER:} \ 400 \textbf{W} \ \text{average to } 25 ^{\circ} \textbf{C} \ \text{ambient temperature, derated linearly to } 40 \textbf{W} \ \textcircled{@} \ 125 ^{\circ} \textbf{C}$

PEAK POWER: 10KW (5µs pulse width with 4% duty cycle)

CONNECTOR TYPE: N(M)

Notes:

- 1. Dimensions Tolerance ±5%
- 2. Custom designs available